
asammdf Documentation

Release 2.3.1

Daniel Hrisca

Aug 22, 2017

Contents

1	Project goals	3
2	Features	5
3	Major features still not implemented	7
4	Dependencies	9
5	Installation	11
6	API	13
7	Benchmarks	47
8	Indices and tables	57

asammdf is a fast parser/editor for ASAM (Association for Standardisation of Automation and Measuring Systems) MDF (Measurement Data Format) files.

asammdf supports both MDF version 3 and 4 formats.

asammdf works on Python 2.7, and Python ≥ 3.4

CHAPTER 1

Project goals

The main goals for this library are:

- to be faster than the other Python based mdf libraries
- to have clean and easy to understand code base

Features

- read sorted and unsorted MDF v3 and v4 files
- files are loaded in RAM for fast operations
 - for low memory computers or for large data files there is the option to load only the metadata and leave the raw channel data (the samples) unread; this of course will mean slower channel data access speed
- extract channel data, master channel and extra channel information as *Signal* objects for unified operations with v3 and v4 files
- time domain operation using the *Signal* class
 - Pandas data frames are good if all the channels have the same time based
 - usually a measurement will have channels from different sources at different rates
 - the *Signal* class facilitates operations with such channels
- remove data group by index or by specifying a channel name inside the target data group
- append new channels
- filter a subset of channels from original mdf file
- convert to different mdf version
- add and extract attachments
- mdf 4.10 zipped blocks

Major features still not implemented

- functionality related to sample reduction block (but the class is defined)
- mdf 3 channel dependency save and append (only reading is implemented)
- handling of unfinished measurements (mdf 4)
- mdf 4 channel arrays
- xml schema for TXBLOCK and MDBLOCK

CHAPTER 4

Dependencies

asammdf uses the following libraries

- `numpy` : the heart that makes all tick
- `numexpr` : for algebraic and rational channel conversions
- `matplotlib` : for Signal plotting
- `pandas` : for DataFrame export

CHAPTER 5

Installation

asammdf is available on

- github: <https://github.com/danielhrisca/asammdf/>
- PyPI: <https://pypi.org/project/asammdf/>

```
pip install asammdf
```


MDF

This class acts as a proxy for the MDF3 and MDF4 classes. All attribute access is delegated to the underlying *file* attribute (MDF3 or MDF4 object). See MDF3 and MDF4 for available extra methods.

class `asammdf.mdf.MDF` (*name=None, load_measured_data=True, version='3.20'*)

Unified access to MDF v3 and v4 files.

Parameters *name* : string

mdf file name

load_measured_data : bool

load data option; default *True*

- if *True* the data group binary data block will be loaded in RAM
- if *False* the channel data is read from disk on request

version : string

mdf file version ('3.00', '3.10', '3.20', '3.30', '4.00', '4.10', '4.11'); default '3.20'

Methods

`convert`

`filter`

`iter_to_pandas`

convert (*to*)

convert MDF to other versions

Parameters *to* : str

new mdf version from ('3.00', '3.10', '3.20', '3.30', '4.00', '4.10', '4.11')

Returns out : MDF

new MDF object

filter (*channels*)

return new *MDF* object that contains only the channels listed in *channels* argument

Parameters channels : list

list of channel names to be filtered

Returns mdf : MDF

new MDF file

iter_to_pandas ()

generator that yields channel groups as pandas DataFrames

MDF3 and MDF4 classes

MDF3

asammdf tries to emulate the mdf structure using Python builtin data types.

The *header* attribute is an OrderedDict that holds the file metadata.

The *groups* attribute is a dictionary list with the following keys:

- *data_group* : DataGroup object
- *channel_group* : ChannelGroup object
- *channels* : list of Channel objects with the same order as found in the mdf file
- *channel_conversions* : list of ChannelConversion objects in 1-to-1 relation with the channel list
- *channel_sources* : list of SourceInformation objects in 1-to-1 relation with the channels list
- *data_block* : DataBlock object
- *texts* : dictionary containing TextBlock objects used throughout the mdf
 - *channels* : list of dictionaries that contain TextBlock objects related to each channel
 - * *long_name_addr* : channel long name
 - * *comment_addr* : channel comment
 - * *display_name_addr* : channel display name
 - *channel group* : list of dictionaries that contain TextBlock objects related to each channel group
 - * *comment_addr* : channel group comment
 - *conversion_tab* : list of dictionaries that contain TextBlock objects related to VATB and VTABR channel conversions
 - * *text_{n}* : n-th text of the VTABR conversion

The *file_history* attribute is a TextBlock object.

The *channel_db* attribute is a dictionary that holds the (*data group index*, *channel index*) pair for all signals. This is used to speed up the *get_signal_by_name* method.

The *master_db* attribute is a dictionary that holds the *channel index* of the master channel for all data groups. This is used to speed up the *get_signal_by_name* method.

API

class `asammdf.mdf3.MDF3` (*name=None, load_measured_data=True, version='3.20'*)

If the *name* exist it will be loaded otherwise an empty file will be created that can be later saved to disk

Parameters *name* : string

mdf file name

load_measured_data : bool

load data option; default *True*

- if *True* the data group binary data block will be loaded in RAM
- if *False* the channel data is read from disk on request

version : string

mdf file version ('3.00', '3.10', '3.20' or '3.30'); default '3.20'

Attributes

name	(string) mdf file name
groups	(list) list of data groups
header	(OrderedDict) mdf file header
file_history	(TextBlock) file history text block; can be None
load_measured_data	(bool) load measured data option
version	(int) mdf version
channels_db	(dict) used for fast channel access by name; for each name key the value is a (group index, channel index) tuple
masters_db	(dict) used for fast master channel access; for each group index key the value is the master channel index

Methods

<code>add_trigger</code>
<code>append</code>
<code>get</code>
<code>info</code>
<code>iter_get_triggers</code>
<code>remove</code>
<code>save</code>

add_trigger (*group, time, pre_time=0, post_time=0, comment=''*)

add trigger to data group

Parameters *group* : int

group index

time : float

trigger time
pre_time : float
trigger pre time; default 0
post_time : float
trigger post time; default 0
comment : str
trigger comment

append (*signals*, *acquisition_info*=*'Python'*)

Appends a new data group.

Parameters **signals** : list

list on *Signal* objects

acquisition_info : str

acquisition information; default *'Python'*

Examples

```
>>> # case 1 conversion type None
>>> s1 = np.array([1, 2, 3, 4, 5])
>>> s2 = np.array([-1, -2, -3, -4, -5])
>>> s3 = np.array([0.1, 0.04, 0.09, 0.16, 0.25])
>>> t = np.array([0.001, 0.002, 0.003, 0.004, 0.005])
>>> names = ['Positive', 'Negative', 'Float']
>>> units = ['+', '-', '.f']
>>> info = {}
>>> s1 = Signal(samples=s1, timestamps=t, unit='+', name='Positive')
>>> s2 = Signal(samples=s2, timestamps=t, unit='-', name='Negative')
>>> s3 = Signal(samples=s3, timestamps=t, unit='.flts', name='Floats')
>>> mdf = MDF3('new.mdf')
>>> mdf.append([s1, s2, s3], 'created by asammdf v1.1.0')
>>> # case 2: VTAB conversions from channels inside another file
>>> mdf1 = MDF3('in.mdf')
>>> ch1 = mdf1.get("Channel1_VTAB")
>>> ch2 = mdf1.get("Channel2_VTABR")
>>> sigs = [ch1, ch2]
>>> mdf2 = MDF3('out.mdf')
>>> mdf2.append(sigs, 'created by asammdf v1.1.0')
```

get (*name*=*None*, *group*=*None*, *index*=*None*, *raster*=*None*, *samples_only*=*False*)

Gets channel samples. Channel can be specified in two ways:

- using the first positional argument *name*

- if there are multiple occurrences for this channel then the *group* argument can be used to select a specific group.

- if there are multiple occurrences for this channel and the *group* argument is *None* then a warning is issued

- using the group number (keyword argument *group*) and the channel number (keyword argument *index*). Use *info* method for group and channel numbers

If the *raster* keyword argument is not *None* the output is interpolated accordingly

Parameters **name** : string

name of channel

group : int

0-based group index

index : int

0-based channel index

raster : float

time raster in seconds

samples_only : bool

if *True* return only the channel samples as numpy array; if *False* return a *Signal* object

Returns **res** : (numpy.array | *Signal*)

returns *Signal* if *samples_only*==**False* (default option), otherwise returns numpy.array

Raises **MdfError** :

* if the channel name is not found

* if the group index is out of range

* if the channel index is out of range

info()

get MDF information as a dict

Examples

```
>>> mdf = MDF3('test.mdf')
>>> mdf.info()
```

iter_get_triggers()

generator that yields triggers

Returns **trigger_info** : dict

trigger information with the following keys:

- comment : trigger comment
- time : trigger time
- pre_time : trigger pre time
- post_time : trigger post time
- index : trigger index
- group : data group index of trigger

remove (*group=None, name=None*)

Remove data group. Use *group* or *name* keyword arguments to identify the group's index. *group* has priority

Parameters **name** : string

name of the channel inside the data group to be removed

group : int

data group index to be removed

Examples

```
>>> mdf = MDF3('test.mdf')
>>> mdf.remove(group=3)
>>> mdf.remove(name='VehicleSpeed')
```

save (*dst=None*)

Save MDF to *dst*. If *dst* is *None* the original file is overwritten

MDF version 3 blocks

The following classes implement different MDF version3 blocks.

Channel Class

class `asammdf.mdf3.Channel` (***kargs*)

CNBLOCK class derived from *dict*

The Channel object can be created in two modes:

- using the *file_stream* and *address* keyword parameters - when reading from file
- using any of the following presented keys - when creating a new Channel

The keys have the following meaning:

- id* - Block type identifier, always “CN”
- block_len* - Block size of this block in bytes (entire CNBLOCK)
- next_ch_addr* - Pointer to next channel block (CNBLOCK) of this channel group (NIL allowed)
- conversion_addr* - Pointer to the conversion formula (CCBLOCK) of this signal (NIL allowed)
- source_depend_addr* - Pointer to the source-dependent extensions (CEBLOCK) of this signal (NIL allowed)
- ch_depend_addr* - Pointer to the dependency block (CDBLOCK) of this signal (NIL allowed)
- comment_addr* - Pointer to the channel comment (TXBLOCK) of this signal (NIL allowed)
- channel_type* - Channel type
 - 0 = data channel
 - 1 = time channel for all signals of this group (in each channel group, exactly one channel must be defined as time channel) The time stamps recording in a time channel are always relative to the start time of the measurement defined in HDBLOCK.
- short_name* - Short signal name, i.e. the first 31 characters of the ASAM-MCD name of the signal (end of text should be indicated by 0)
- description* - Signal description (end of text should be indicated by 0)

- **start_offset** - Start offset in bits to determine the first bit of the signal in the data record. The start offset N is divided into two parts: a “Byte offset” ($= N \div 8$) and a “Bit offset” ($= N \bmod 8$). The channel block can define an “additional Byte offset” (see below) which must be added to the Byte offset.
- **bit_count** - Number of bits used to encode the value of this signal in a data record
- **data_type** - Signal data type
- **range_flag** - Value range valid flag
- **min_raw_value** - Minimum signal value that occurred for this signal (raw value)
- **max_raw_value** - Maximum signal value that occurred for this signal (raw value)
- **sampling_rate** - Sampling rate for a virtual time channel. Unit [s]
- **long_name_addr** - Pointer to TXBLOCK that contains the ASAM-MCD long signal name
- **display_name_addr** - Pointer to TXBLOCK that contains the signal’s display name (NIL allowed)
- **additional_byte_offset** - Additional Byte offset of the signal in the data record (default value: 0).

Parameters **file_stream** : file handle

mdf file handle

address : int

block address inside mdf file

Examples

```
>>> with open('test.mdf', 'rb') as mdf:
...     ch1 = Channel(file_stream=mdf, address=0xBA52)
>>> ch2 = Channel()
>>> ch1.name
'VehicleSpeed'
>>> ch1['id']
b'CN'
```

Attributes

name	(str) full channel name
address	(int) block address inside mdf file
dependencies	(list) list of channel dependencies

Methods

clear

copy

Generic (shallow and deep) copying operations.

fromkeys

get

items

keys

Continued on next page

Table 6.3 – continued from previous page

pop
popitem
setdefault
update
values

ChannelConversion Class

class `asammdf.mdf3.ChannelConversion` (**kargs)

CCBLOCK class derived from *dict*

The ChannelConversion object can be created in two modes:

- using the *file_stream* and *address* keyword parameters - when reading from file
- using any of the following presented keys - when creating a new ChannelConversion

The first keys are common for all conversion types, and are followed by conversion specific keys. The keys have the following meaning:

- common keys
 - id - Block type identifier, always “CC”
 - block_len - Block size of this block in bytes (entire CCBLOCK)
 - range_flag - Physical value range valid flag:
 - min_phy_value - Minimum physical signal value that occurred for this signal
 - max_phy_value - Maximum physical signal value that occurred for this signal
 - unit - Physical unit (string should be terminated with 0)
 - conversion_type - Conversion type (formula identifier)
 - ref_param_nr - Size information about additional conversion data
- specific keys
 - linear conversion
 - *b - offset
 - *a - factor
 - *CANapeHiddenExtra - sometimes CANape appends extra information; not compliant with MDF specs
 - ASAM formula conversion
 - *formula - equation as string
 - polynomial or rational conversion
 - *P1 .. P6 - factors
 - exponential or logarithmic conversion
 - *P1 .. P7 - factors
 - tabular with or without interpolation (grouped by *n*)
 - *raw_{n} - n-th raw integer value (X axis)

*phys_{n} - n-th physical value (Y axis)
 -text table conversion
 *param_val_{n} - n-th integers value (X axis)
 *text_{n} - n-th text value (Y axis)
 -text range table conversion
 *lower_{n} - n-th lower raw value
 *upper_{n} - n-th upper raw value
 *text_{n} - n-th text value

Parameters `file_stream` : file handle

mdf file handle

address : int

block address inside mdf file

Examples

```

>>> with open('test.mdf', 'rb') as mdf:
...     cc1 = ChannelConversion(file_stream=mdf, address=0xBA52)
>>> cc2 = ChannelConversion(conversion_type=0)
>>> cc1['b'], cc1['a']
0, 100.0

```

Attributes

address	(int) block address inside mdf file
----------------	-------------------------------------

Methods

clear	
copy	Generic (shallow and deep) copying operations.
fromkeys	
get	
items	
keys	
pop	
popitem	
setdefault	
update	
values	

ChannelDependency Class

class `asammdf.mdf3.ChannelDependency` (**kargs)
 CDBLOCK class derived from *dict*

Currently the ChannelDependency object can only be created using the *file_stream* and *address* keyword parameters when reading from file

The keys have the following meaning:

- id - Block type identifier, always “CD”
- block_len - Block size of this block in bytes (entire CDBLOCK)
- data - Dependency type
- sd_nr - Total number of signals dependencies (m)
- for each dependency there is a group of three keys:
 - dg_{n} - Pointer to the data group block (DGBLOCK) of signal dependency *n*
 - cg_{n} - Pointer to the channel group block (DGBLOCK) of signal dependency *n*
 - ch_{n} - Pointer to the channel block (DGBLOCK) of signal dependency *n*
- there can also be optional keys which describe dimensions for the N-dimensional dependencies:
 - dim_{n} - Optional: size of dimension *n* for N-dimensional dependency

Parameters *file_stream* : file handle

mdf file handle

address : int

block address inside mdf file

Attributes

address	(int) block address inside mdf file
----------------	-------------------------------------

Methods

clear	
copy	Generic (shallow and deep) copying operations.
fromkeys	
get	
items	
keys	
pop	
popitem	
setdefault	
update	
values	

ChannelExtension Class

class `asammdf.mdf3.ChannelExtension` (**kargs)

CEBLOCK class derived from *dict*

The ChannelExtension object can be created in two modes:

- using the *file_stream* and *address* keyword parameters - when reading from file
- using any of the following presented keys - when creating a new ChannelExtension

The first keys are common for all conversion types, and are followed by conversion specific keys. The keys have the following meaning:

- common keys

- id - Block type identifier, always “CE”
- block_len - Block size of this block in bytes (entire CEBLOCK)
- type - Extension type identifier

- specific keys

- for DIM block

- *module_nr - Number of module
- *module_address - Address
- *description - Description
- *ECU_identification - Identification of ECU
- *reserved0’ - reserved

- for Vector CAN block

- *CAN_id - Identifier of CAN message
- *CAN_ch_index - Index of CAN channel
- *message_name - Name of message (string should be terminated by 0)
- *sender_name - Name of sender (string should be terminated by 0)
- *reserved0 - reserved

Parameters *file_stream* : file handle

mdf file handle

address : int

block address inside mdf file

Attributes

address	(int) block address inside mdf file
----------------	-------------------------------------

Methods

clear	
copy	Generic (shallow and deep) copying operations.
fromkeys	
get	
items	
keys	
Continued on next page	

Table 6.6 – continued from previous page

pop
popitem
setdefault
update
values

ChannelGroup Class

class `asammdf.mdf3.ChannelGroup` (***kargs*)

CGBLOCK class derived from *dict*

The ChannelGroup object can be created in two modes:

- using the *file_stream* and *address* keyword parameters - when reading from file
- using any of the following presented keys - when creating a new ChannelGroup

The keys have the following meaning:

- *id* - Block type identifier, always “CG”
- *block_len* - Block size of this block in bytes (entire CGBLOCK)
- *next_cg_addr* - Pointer to next channel group block (CGBLOCK) (NIL allowed)
- *first_ch_addr* - Pointer to first channel block (CNBLOCK) (NIL allowed)
- *comment_addr* - Pointer to channel group comment text (TXBLOCK) (NIL allowed)
- *record_id* - Record ID, i.e. value of the identifier for a record if the DGBLOCK defines a number of record IDs > 0
- *ch_nr* - Number of channels (redundant information)
- *samples_byte_nr* - Size of data record in Bytes (without record ID), i.e. size of plain data for a each recorded sample of this channel group
- *cycles_nr* - Number of records of this type in the data block i.e. number of samples for this channel group
- *sample_reduction_addr* - only since version 3.3. Pointer to first sample reduction block (SRBLOCK) (NIL allowed) Default value: NIL.

Parameters *file_stream* : file handle

mdf file handle

address : int

block address inside mdf file

Examples

```
>>> with open('test.mdf', 'rb') as mdf:
...     cg1 = ChannelGroup(file_stream=mdf, address=0xBA52)
>>> cg2 = ChannelGroup(sample_bytes_nr=32)
>>> hex(cg1.address)
0xBA52
>>> cg1['id']
b'CG'
```

Attributes

address	(int) block address inside mdf file
----------------	-------------------------------------

Methods

clear	
copy	Generic (shallow and deep) copying operations.
fromkeys	
get	
items	
keys	
pop	
popitem	
setdefault	
update	
values	

DataGroup Class

class `asammdf.mdf3.DataGroup` (**kargs)

DGBLOCK class derived from *dict*

The DataGroup object can be created in two modes:

- using the *file_stream* and *address* keyword parameters - when reading from file
- using any of the following presented keys - when creating a new DataGroup

The keys have the following meaning:

- *id* - Block type identifier, always “DG”
- *block_len* - Block size of this block in bytes (entire DGBLOCK)
- *next_dg_addr* - Pointer to next data group block (DGBLOCK) (NIL allowed)
- *first_cg_addr* - Pointer to first channel group block (CGBLOCK) (NIL allowed)
- *trigger_addr* - Pointer to trigger block (TRBLOCK) (NIL allowed)
- *data_block_addr* - Pointer to the data block (see separate chapter on data storage)
- *cg_nr* - Number of channel groups (redundant information)
- *record_id_nr* - Number of record IDs in the data block
- *reserved0* - since version 3.2; Reserved

Parameters *file_stream* : file handle

mdf file handle

address : int

block address inside mdf file

Attributes

address	(int) block address inside mdf file
----------------	-------------------------------------

Methods

clear	
copy	Generic (shallow and deep) copying operations.
fromkeys	
get	
items	
keys	
pop	
popitem	
setdefault	
update	
values	

FileIdentificationBlock Class

class `asammdf.mdf3.FileIdentificationBlock` (**kargs)
IDBLOCK class derived from *dict*

The TriggerBlock object can be created in two modes:

- using the *file_stream* and *address* keyword parameters - when reading from file
- using the classmethod *from_text*

The keys have the following meaning:

- file_identification* - file identifier
- version_str* - format identifier
- program_identification* - program identifier
- byte_order* - default byte order
- float_format* - default floating-point format
- mdf_version* - version number of MDF format
- code_page* - code page number
- reserved0* - reserved
- reserved1* - reserved
- unfinalized_standard_flags* - Standard Flags for unfinalized MDF
- unfinalized_custom_flags* - Custom Flags for unfinalized MDF

Parameters *file_stream* : file handle

mdf file handle

version : int

mdf version in case of new file

Attributes

address	(int) block address inside mdf file; should be 0 always
----------------	---

Methods

clear	
copy	Generic (shallow and deep) copying operations.
fromkeys	
get	
items	
keys	
pop	
popitem	
setdefault	
update	
values	

HeaderBlock Class

class `asammdf.mdf3.HeaderBlock (**kargs)`

HDBLOCK class derived from *dict*

The TriggerBlock object can be created in two modes:

- using the *file_stream* - when reading from file
- using the classmethod *from_text*

The keys have the following meaning:

- id* - Block type identifier, always “HD”
- block_len* - Block size of this block in bytes (entire HDBLOCK)
- first_dg_addr* - Pointer to the first data group block (DGBLOCK)
- comment_addr* - Pointer to the measurement file comment text (TXBLOCK) (NIL allowed)
- program_addr* - Pointer to program block (PRBLOCK) (NIL allowed)
- dg_nr* - Number of data groups (redundant information)
- date* - Date at which the recording was started in “DD:MM:YYYY” format
- time* - Time at which the recording was started in “HH:MM:SS” format
- author* - author name
- organization* - organization
- project* - project name
- subject* - subject

Since version 3.2 the following extra keys were added:

- abs_time* - Time stamp at which recording was started in nanoseconds.
- tz_offset* - UTC time offset in hours (= GMT time zone)

- time_quality - Time quality class
- timer_identification - Timer identification (time source),

Parameters **file_stream** : file handle
mdf file handle

Attributes

address	(int) block address inside mdf file; should be 64 always
----------------	--

Methods

clear	
copy	Generic (shallow and deep) copying operations.
fromkeys	
get	
items	
keys	
pop	
popitem	
setdefault	
update	
values	

ProgramBlock Class

class `asammdf.mdf3.ProgramBlock` (***kargs*)
PRBLOCK class derived from *dict*

The ProgramBlock object can be created in two modes:

- using the *file_stream* and *address* keyword parameters - when reading from file
- using any of the following presented keys - when creating a new ProgramBlock

The keys have the following meaning:

- id - Block type identifier, always “PR”
- block_len - Block size of this block in bytes (entire PRBLOCK)
- data - Program-specific data

Parameters **file_stream** : file handle
mdf file handle
address : int
block address inside mdf file

Attributes

address	(int) block address inside mdf file
----------------	-------------------------------------

Methods

clear	
copy	Generic (shallow and deep) copying operations.
fromkeys	
get	
items	
keys	
pop	
popitem	
setdefault	
update	
values	

SampleReduction Class

class asammdf.mdf3.**SampleReduction** (**kargs)
 SRBLOCK class derived from *dict*

Currently the SampleReduction object can only be created by using the *file_stream* and *address* keyword parameters - when reading from file

The keys have the following meaning:

- id - Block type identifier, always “SR”
- block_len - Block size of this block in bytes (entire SRBLOCK)
- next_sr_addr - Pointer to next sample reduction block (SRBLOCK) (NIL allowed)
- data_block_addr - Pointer to the data block for this sample reduction
- cycles_nr - Number of reduced samples in the data block.
- time_interval - Length of time interval [s] used to calculate the reduced samples.

Parameters *file_stream* : file handle

mdf file handle

address : int

block address inside mdf file

Attributes

address	(int) block address inside mdf file
----------------	-------------------------------------

Methods

clear	
copy	Generic (shallow and deep) copying operations.
fromkeys	
get	
items	
keys	
pop	
popitem	
setdefault	
update	
values	

TextBlock Class

class asammdf.mdf3.**TextBlock** (**kargs)
TXBLOCK class derived from *dict*

The ProgramBlock object can be created in two modes:

- using the *file_stream* and *address* keyword parameters - when reading from file
- using the classmethod *from_text*

The keys have the following meaning:

- id* - Block type identifier, always “TX”
- block_len* - Block size of this block in bytes (entire TXBLOCK)
- text* - Text (new line indicated by CR and LF; end of text indicated by 0)

Parameters *file_stream* : file handle

mdf file handle

address : int

block address inside mdf file

text : bytes

bytes for creating a new TextBlock

Examples

```
>>> tx1 = TextBlock.from_text('VehicleSpeed')
>>> tx1.text_str
'VehicleSpeed'
>>> tx1['text']
b'VehicleSpeed'
```

Attributes

address	(int) block address inside mdf file
text_str	(str) text data as unicode string

Methods

clear	
copy	Generic (shallow and deep) copying operations.
from_text	
fromkeys	
get	
items	
keys	
pop	
popitem	
setdefault	
update	
values	

TriggerBlock Class

class `asammdf.mdf3.TriggerBlock` (**kargs)
 TRBLOCK class derived from *dict*

The TriggerBlock object can be created in two modes:

- using the *file_stream* and *address* keyword parameters - when reading from file
- using the classmethod *from_text*

The keys have the following meaning:

- id* - Block type identifier, always “TX”
- block_len* - Block size of this block in bytes (entire TRBLOCK)
- text_addr* - Pointer to trigger comment text (TXBLOCK) (NIL allowed)
- trigger_events_nr* - Number of trigger events *n* (0 allowed)
- trigger_{n}_time* - Trigger time [s] of trigger event *n*
- trigger_{n}_pretime* - Pre trigger time [s] of trigger event *n*
- trigger_{n}_posttime* - Post trigger time [s] of trigger event *n*

Parameters *file_stream* : file handle

mdf file handle

address : int

block address inside mdf file

Attributes

address	(int) block address inside mdf file
----------------	-------------------------------------

Methods

clear	
copy	Generic (shallow and deep) copying operations.
fromkeys	
get	
items	
keys	
pop	
popitem	
setdefault	
update	
values	

MDF4

asammdf tries to emulate the mdf structure using Python builtin data types.

The *header* attribute is an OrderedDict that holds the file metadata.

The *groups* attribute is a dictionary list with the following keys:

- data_group : DataGroup object
- channel_group : ChannelGroup object
- channels : list of Channel objects with the same order as found in the mdf file
- channel_conversions : list of ChannelConversion objects in 1-to-1 relation with the channel list
- channel_sources : list of SourceInformation objects in 1-to-1 relation with the channels list
- data_block : DataBlock object
- texts : dictionary containing TextBlock objects used throughout the mdf
 - channels : list of dictionaries that contain TextBlock objects related to each channel
 - * name_addr : channel name
 - * comment_addr : channel comment
 - channel group : list of dictionaries that contain TextBlock objects related to each channel group
 - * acq_name_addr : channel group acquisition comment
 - * comment_addr : channel group comment
 - conversion_tab : list of dictionaries that contain TextBlock objects related to TABX and RTABX channel conversions
 - * text_{n} : n-th text of the VTABR conversion
 - * default_addr : default text
 - conversions : list of dictionaries that contain TextBlock objects related to channel conversions
 - * name_addr : conversions name
 - * unit_addr : channel unit_addr
 - * comment_addr : conversion comment
 - * formula_addr : formula text; only valid for algebraic conversions
 - sources : list of dictionaries that contain TextBlock objects related to channel sources

- * `name_addr` : source name
- * `path_addr` : source path_addr
- * `comment_addr` : source comment

The `file_history` attribute is a list of (FileHistory, TextBlock) pairs .

The `channel_db` attribute is a dictionary that holds the (*data group index*, *channel index*) pair for all signals. This is used to speed up the `get_signal_by_name` method.

The `master_db` attribute is a dictionary that holds the *channel index* of the master channel for all data groups. This is used to speed up the `get_signal_by_name` method.

API

class `asammdf.mdf4.MDF4` (*name=None, load_measured_data=True, version='4.00'*)

If the *name* exist it will be loaded otherwise an empty file will be created that can be later saved to disk

Parameters *name* : string

mdf file name

load_measured_data : bool

load data option; default *True*

- if *True* the data group binary data block will be loaded in RAM
- if *False* the channel data is read from disk on request

version : string

mdf file version ('4.00', '4.10', '4.11'); default '4.00'

Attributes

name	(string) mdf file name
groups	(list) list of data groups
header	(HeaderBlock) mdf file header
file_history	(list) list of (FileHistory, TextBlock) pairs
comment	(TextBlock) mdf file comment
identification	(FileIdentificationBlock) mdf file start block
load_measured_data	(bool) load measured data option
version	(int) mdf version
channels_db	(dict) used for fast channel access by name; for each name key the value is a (group index, channel index) tuple
masters_db	(dict) used for fast master channel access; for each group index key the value is the master channel index

Methods

`append`

`attach`

`extract_attachment`

Continued on next page

Table 6.15 – continued from previous page

get
info
remove
save

append (*signals*, *source_info*='Python')

Appends a new data group.

Parameters **signals** : list

list on *Signal* objects

acquisition_info : str

acquisition information; default 'Python'

Examples

```
>>> # case 1 conversion type None
>>> s1 = np.array([1, 2, 3, 4, 5])
>>> s2 = np.array([-1, -2, -3, -4, -5])
>>> s3 = np.array([0.1, 0.04, 0.09, 0.16, 0.25])
>>> t = np.array([0.001, 0.002, 0.003, 0.004, 0.005])
>>> names = ['Positive', 'Negative', 'Float']
>>> units = ['+', '-', '.f']
>>> info = {}
>>> s1 = Signal(samples=s1, timestamps=t, unit='+', name='Positive')
>>> s2 = Signal(samples=s2, timestamps=t, unit='-', name='Negative')
>>> s3 = Signal(samples=s3, timestamps=t, unit='flts', name='Floats')
>>> mdf = MDF4('new.mf4')
>>> mdf.append([s1, s2, s3], 'created by asammdf v1.1.0')
>>> # case 2: VTAB conversions from channels inside another file
>>> mdf1 = MDF4('in.mf4')
>>> ch1 = mdf1.get("Channel1_VTAB")
>>> ch2 = mdf1.get("Channel2_VTABR")
>>> sigs = [ch1, ch2]
>>> mdf2 = MDF4('out.mf4')
>>> mdf2.append(sigs, 'created by asammdf v1.1.0')
```

attach (*data*, *file_name*=None, *comment*=None, *compression*=True, *mime*='application/octet-stream')

attach embedded attachment as application/octet-stream

Parameters **data** : bytes

data to be attached

file_name : str

string file name

comment : str

attachment comment

compression : bool

use compression for embedded attachment data

mime : str

mime type string

extract_attachment (*index*)

extract attachemnt *index* data. If it is an embedded attachment, then this method creates the new file according to the attachemnt file name information

Parameters **index** : int

attachment index

Returns **data** : bytes | str

attachment data

get (*name=None, group=None, index=None, raster=None, samples_only=False*)

Gets channel samples. Channel can be specified in two ways:

- using the first positional argument *name*
 - if there are multiple occurances for this channel then the *group* argument can be used to select a specific group.
 - if there are multiple occurances for this channel and the *group* argument is None then a warning is issued
- using the group number (keyword argument *group*) and the channel number (keyword argument *index*). Use *info* method for group and channel numbers

If the *raster* keyword argument is not *None* the output is interpolated accordingly

Parameters **name** : string

name of channel

group : int

0-based group index

index : int

0-based channel index

raster : float

time raster in seconds

samples_only : bool

if *True* return only the channel samples as numpy array; if *False* return a *Signal* object

Returns **res** : (numpy.array | *Signal*)

returns *Signal* if *samples_only*!=*False* (default option), otherwise returns numpy.array

Raises **MdfError** :

- * if the channel name is not found
- * if the group index is out of range
- * if the channel index is out of range

info ()

get MDF information as a dict

Examples

```
>>> mdf = MDF4('test.mdf')
>>> mdf.info()
```

remove (*group=None, name=None*)

Remove data group. Use *group* or *name* keyword arguments to identify the group's index. *group* has priority

Parameters **name** : string

name of the channel inside the data group to be removed

group : int

data group index to be removed

Examples

```
>>> mdf = MDF4('test.mdf')
>>> mdf.remove(group=3)
>>> mdf.remove(name='VehicleSpeed')
```

save (*dst=None*)

Save MDF to *dst*. If *dst* is *None* the original file is overwritten

MDF version 4 blocks

The following classes implement different MDF version3 blocks.

AttachmentBlock Class

class asammdf.mdf4.**AttachmentBlock** (***kargs*)

ATBLOCK class

When adding new attachments only embedded attachemnts are allowed, with keyword argument *data* of type bytes

Methods

clear

copy

Generic (shallow and deep) copying operations.

extract

fromkeys

get

items

keys

pop

popitem

setdefault

Continued on next page

Table 6.16 – continued from previous page

update
values

Channel Class

class asammdf.mdf4.**Channel** (**kargs)
CNBLOCK class

Methods

clear	
copy	Generic (shallow and deep) copying operations.
fromkeys	
get	
items	
keys	
pop	
popitem	
setdefault	
update	
values	

ChannelConversion Class

class asammdf.mdf4.**ChannelConversion** (**kargs)
CCBLOCK class

Methods

clear	
copy	Generic (shallow and deep) copying operations.
fromkeys	
get	
items	
keys	
pop	
popitem	
setdefault	
update	
values	

ChannelGroup Class

class asammdf.mdf4.**ChannelGroup** (**kargs)
CGBLOCK class

Methods

clear	
copy	Generic (shallow and deep) copying operations.
fromkeys	
get	
items	
keys	
pop	
popitem	
setdefault	
update	
values	

DataGroup Class

class asammdf.mdf4.**DataGroup** (**kargs)
 DGBLOCK class

Methods

clear	
copy	Generic (shallow and deep) copying operations.
fromkeys	
get	
items	
keys	
pop	
popitem	
setdefault	
update	
values	

DataList Class

class asammdf.mdf4.**DataList** (**kargs)
 DLBLOCK class

Methods

clear	
copy	Generic (shallow and deep) copying operations.
fromkeys	
get	
items	
keys	

Continued on next page

Table 6.21 – continued from previous page

pop
popitem
setdefault
update
values

DataBlock Class

class asammdf.mdf4.**DataBlock** (**kargs)
DTBLOCK class

Parameters **address** : int

DTBLOCK address inside the file

file_stream : int

file handle

Methods

clear	
copy	Generic (shallow and deep) copying operations.
fromkeys	
get	
items	
keys	
pop	
popitem	
setdefault	
update	
values	

FileIdentificationBlock Class

class asammdf.mdf4.**FileIdentificationBlock** (**kargs)
IDBLOCK class

Methods

clear	
copy	Generic (shallow and deep) copying operations.
fromkeys	
get	
items	
keys	
pop	
popitem	

Continued on next page

Table 6.23 – continued from previous page

setdefault
update
values

HeaderBlock Class

```
class asammdf.mdf4.HeaderBlock (**kargs)
    HDBLOCK class
```

Methods

clear	
copy	Generic (shallow and deep) copying operations.
fromkeys	
get	
items	
keys	
pop	
popitem	
setdefault	
update	
values	

SourceInformation Class

```
class asammdf.mdf4.SourceInformation (**kargs)
    SIBLOCK class
```

Methods

clear	
copy	Generic (shallow and deep) copying operations.
fromkeys	
get	
items	
keys	
pop	
popitem	
setdefault	
update	
values	

FileHistory Class

```
class asammdf.mdf4.FileHistory (**kargs)
    FHBLOCK class
```

Methods

clear	
copy	Generic (shallow and deep) copying operations.
fromkeys	
get	
items	
keys	
pop	
popitem	
setdefault	
update	
values	

TextBlock Class

class asammdf.mdf4.**TextBlock** (**kargs)
common TXBLOCK and MDBLOCK class

Methods

clear	
copy	Generic (shallow and deep) copying operations.
from_text	
fromkeys	
get	
items	
keys	
pop	
popitem	
setdefault	
update	
values	

classmethod **from_text** (text, meta=False)

Create a TextBlock from a str or bytes

Parameters **text** : str | bytes

input text

meta : bool

enable meta text block

Examples

```
>>> t = TextBlock.from_text(b'speed')
>>> t['id']
b'##TX'
```

```
>>> t.text_str
speed
>>> t = TextBlock.from_text('mass', meta=True)
>>> t['id']
b'##MD'
```

Notes about *load_measured_data* argument

By default when the *MDF* object is created the raw channel data is loaded into RAM. This will give you the best performance from *asammdf*.

However if you reach the physical memmory limit *asammdf* gives you the option use the *load_measured_data* flag. In this case the raw channel data is not read.

MDF defaults

Advantages

- best performance

Disadvantages

- higher RAM usage, there is the chance the file will exceed available RAM

Use case

- when data fits inside the system RAM

MDF with *load_measured_data*

Advantages

- lowest RAM usage
- faster than *compression*

Disadvantages

- slow performance for getting channel data

Use case

- when *default* data exceeds available RAM

Note: See benchmarks for the effects of using the flag

Signal

class `asammdf.signal.Signal` (*samples=None, timestamps=None, unit='', name='', conversion=None, comment=''*)

The Signal represents a signal described by it's samples and timestamps. It can do arithmetic operations against other Signal or numeric type. The operations are computed in respect to the timestamps (time correct). The integer signals are not interpolated, instead the last value relative to the current timestamp is used. *samples*, *timestamps* and *name* are mandatory arguments.

Parameters **samples** : numpy.array

signal samples

timestamps : numpy.array

signal timestamps

unit : str

signal unit

name : str

signal name

conversion : dict

dict describing the channel conversion , default *None*

comment : str

signal comment, default ''

Methods

`astype`

`cut`

`interp`

`plot`

astype (*np_type*)

returns new *Signal* with samples of dtype *np_type*

cut (*start*, *stop*)

Cuts the signal according to the *start* and *stop* values, by using the insertion indexes in the signal's *time* axis.

Parameters **start** : float

start timestamp for cutting

stop : float

stop timestamp for cutting

Returns **outsig** : *Signal*

new *Signal* cut from the original

Examples

```
>>> new_sig = old_sig.cut(1.0, 10.5)
>>> new_sig.timestamps[0], new_sig.timestamps[-1]
0.98, 10.48
```

interp (*new_timestamps*)

returns a new *Signal* interpolated using the *new_timestamps*

```
plot()  
plot Signal samples
```

Examples

Working with MDF

```
from asammdf import MDF, Signal  
import numpy as np  
  
# create 3 Signal objects  
  
timestamps = np.array([0.1, 0.2, 0.3, 0.4, 0.5], dtype=np.float32)  
  
# uint8  
s_uint8 = Signal(samples=np.array([0, 1, 2, 3, 4], dtype=np.uint8),  
                 timestamps=timestamps,  
                 name='Uint8_Signal',  
                 unit='u1')  
  
# int32  
s_int32 = Signal(samples=np.array([-20, -10, 0, 10, 20], dtype=np.int32),  
                 timestamps=timestamps,  
                 name='Int32_Signal',  
                 unit='i4')  
  
# float64  
s_float64 = Signal(samples=np.array([-20, -10, 0, 10, 20], dtype=np.int32),  
                   timestamps=timestamps,  
                   name='Float64_Signal',  
                   unit='f8')  
  
# create empty Mdf version 4.00 file  
mdf4 = MDF(version='4.00')  
  
# append the 3 signals to the new file  
signals = [s_uint8, s_int32, s_float64]  
mdf4.append(signals, 'Created by Python')  
  
# save new file  
mdf4.save('my_new_file.mf4')  
  
# convert new file to mdf version 3.10 with compression of raw channel data  
mdf3 = mdf4.convert(to='3.10', compression=True)  
print(mdf3.version)  
# prints >>> 3.10  
  
# get the float signal  
sig = mdf3.get('Float64_Signal')  
print(sig)  
# prints >>> Signal { name="Float64_Signal":           s=[-20 -10   0  10  20] t=[ 0.1  0.2  
→           0.2           0.30000001  0.40000001  0.5           ] unit="f8"  
→ conversion=None }
```


Working with Signal

```

from asammdf import Signal
import numpy as np

# create 3 Signal objects with different time stamps

# uint8 with 100ms time raster
timestamps = np.array([0.1 * t for t in range(5)], dtype=np.float32)
s_uint8 = Signal(samples=np.array([t for t in range(5)], dtype=np.uint8),
                  timestamps=timestamps,
                  name='Uint8_Signal',
                  unit='ul')

# int32 with 50ms time raster
timestamps = np.array([0.05 * t for t in range(10)], dtype=np.float32)
s_int32 = Signal(samples=np.array(list(range(-500, 500, 100)), dtype=np.int32),
                  timestamps=timestamps,
                  name='Int32_Signal',
                  unit='i4')

# float64 with 300ms time raster
timestamps = np.array([0.3 * t for t in range(3)], dtype=np.float32)
s_float64 = Signal(samples=np.array(list(range(2000, -1000, -1000)), dtype=np.int32),
                   timestamps=timestamps,
                   name='Float64_Signal',
                   unit='f8')

prod = s_float64 * s_uint8
prod.name = 'Uint8_Signal * Float64_Signal'
prod.unit = '*'
prod.plot()

pow2 = s_uint8 ** 2
pow2.name = 'Uint8_Signal ^ 2'
pow2.unit = 'ul^2'
pow2.plot()

allsum = s_uint8 + s_int32 + s_float64
allsum.name = 'Uint8_Signal + Int32_Signal + Float64_Signal'
allsum.unit = '+'
allsum.plot()

# inplace operations
pow2 *= -1
pow2.name = '- Uint8_Signal ^ 2'
pow2.plot()

```


asammdf relies heavily on *dict* objects. Starting with Python 3.6 the *dict* objects are more compact and ordered (implementation detail); *asammdf* uses takes advantage of those changes so for best performance it is advised to use Python ≥ 3.6 .

Intro

The benchmarks were done using two test files (for mdx version 3 and 4) of around 170MB. The files contain 183 data groups and a total of 36424 channels.

asammdf 2.3.0 was compared against *mdfreader 0.2.5*. *mdfreader* seems to be the most used Python package to handle MDX files, and it also supports both version 3 and 4 of the standard.

The three benchmark categories are file open, file save and extracting the data for all channels inside the file(36424 calls). For each category two aspects were noted: elapsed time and peak RAM usage.

Dependencies

You will need the following packages to be able to run the benchmark script

- psutil
- mdfreader

x64 Python results

The test environment used for 64 bit tests had:

- 3.6.2 (v3.6.2:5fd33b5, Jul 8 2017, 04:57:36) [MSC v.1900 64 bit (AMD64)]
- Windows-10-10.0.14393-SP0

- Intel64 Family 6 Model 94 Stepping 3, GenuineIntel
- 16GB installed RAM

Notations used in the results

- nodata = MDF object created with load_measured_data=False (raw channel data not loaded into RAM)
- compression = MDF object created with compression=blosc
- compression bcolz 6 = MDF object created with compression=6
- noDataLoading = MDF object read with noDataLoading=True

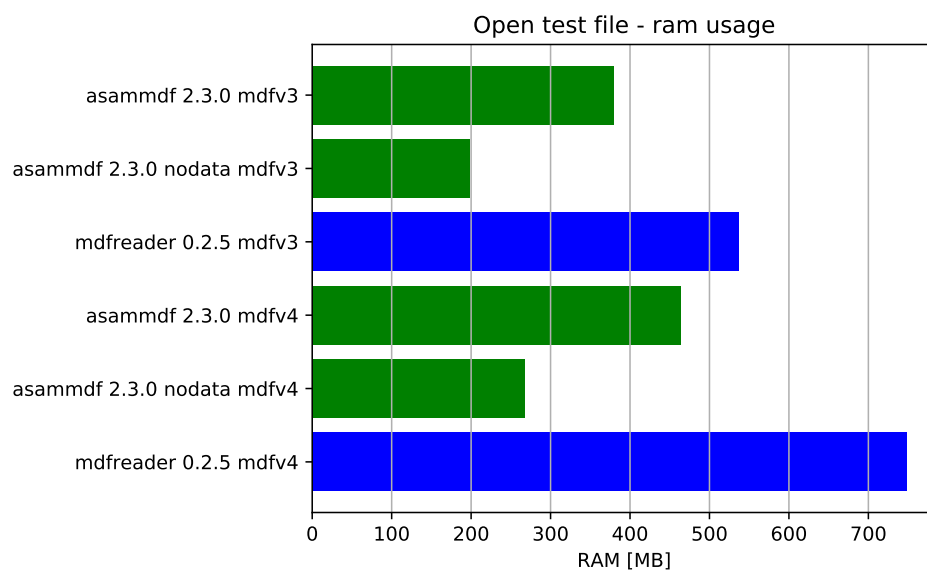
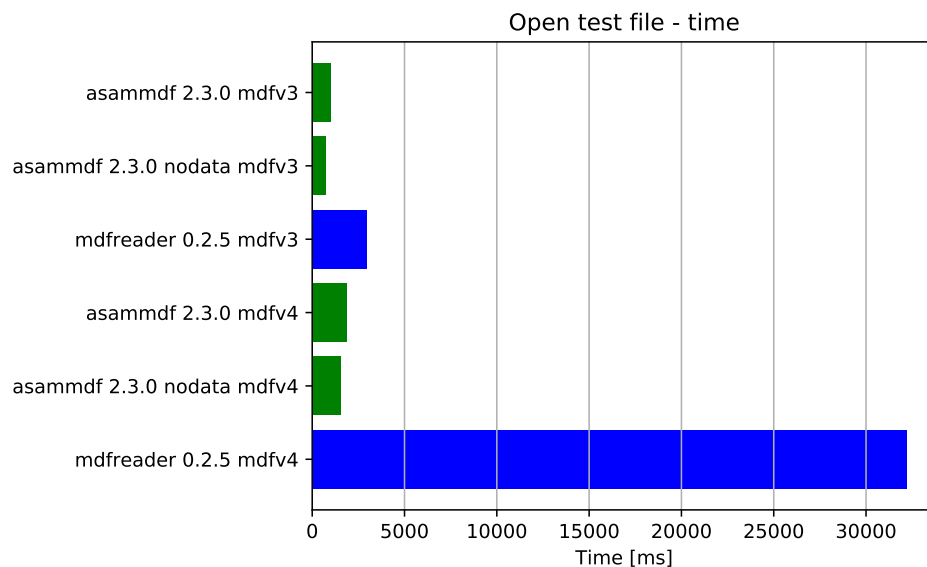
Files used for benchmark: * 183 groups * 36424 channels

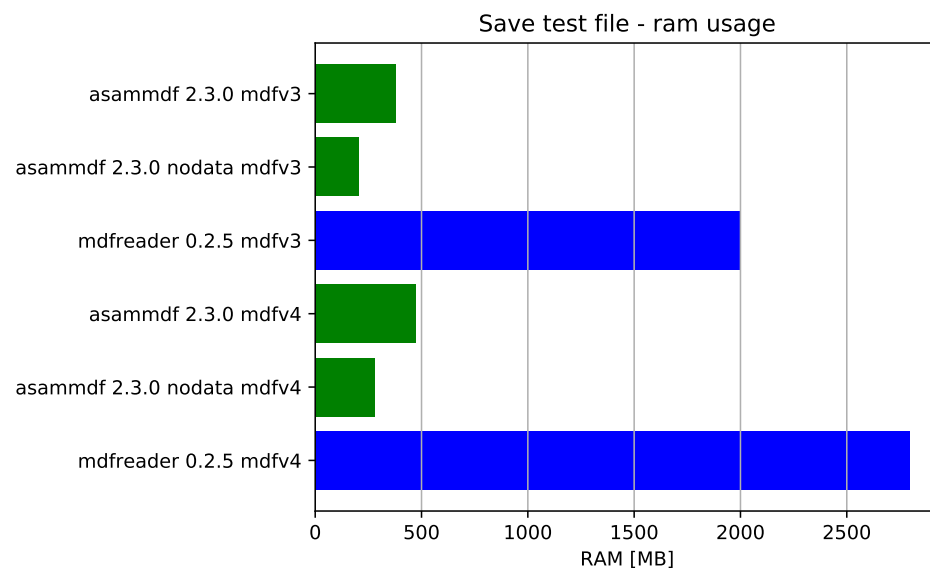
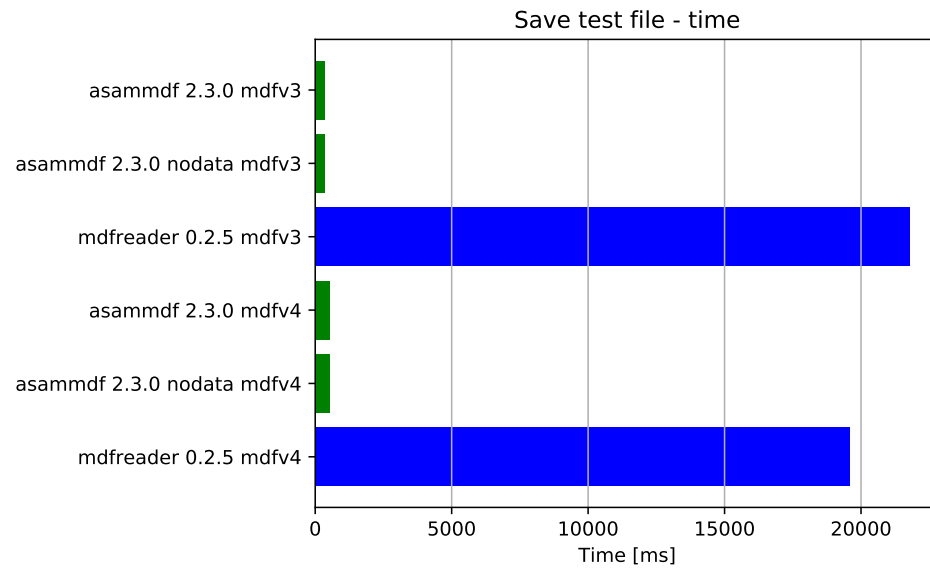
Open file	Time [ms]	RAM [MB]
asammdf 2.3.0 mdfv3	1011	379
asammdf 2.3.0 nodata mdfv3	725	198
mdfreader 0.2.5 mdfv3	2973	537
asammdf 2.3.0 mdfv4	1890	464
asammdf 2.3.0 nodata mdfv4	1542	268
mdfreader 0.2.5 mdfv4	32192	748

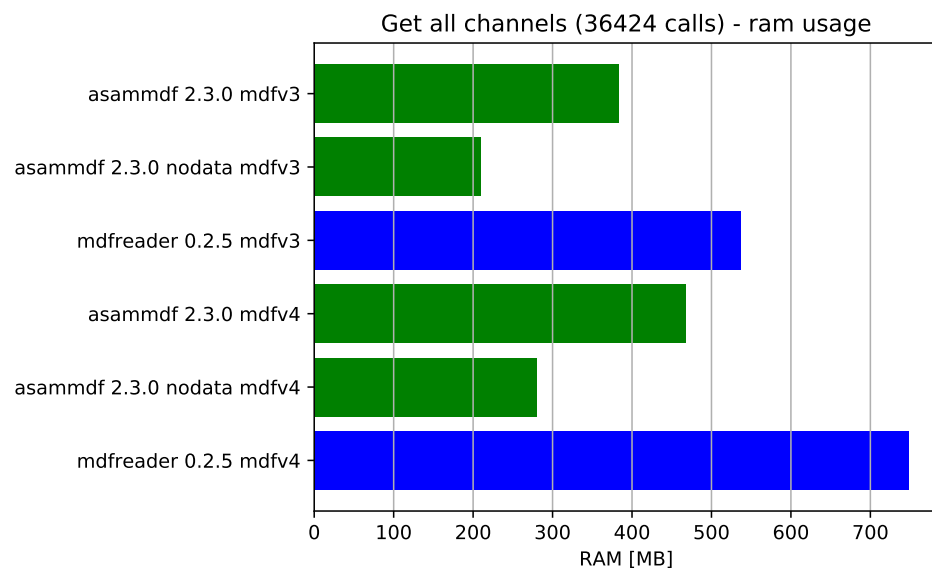
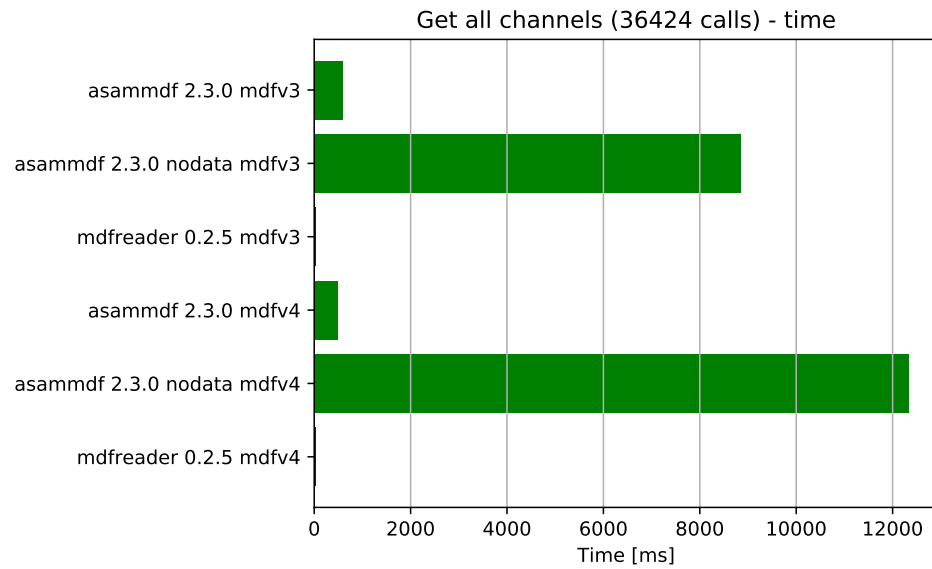
Save file	Time [ms]	RAM [MB]
asammdf 2.3.0 mdfv3	359	379
asammdf 2.3.0 nodata mdfv3	352	205
mdfreader 0.2.5 mdfv3	21777	1997
asammdf 2.3.0 mdfv4	525	471
asammdf 2.3.0 nodata mdfv4	542	280
mdfreader 0.2.5 mdfv4	19591	2795

Get all channels (36424 calls)	Time [ms]	RAM [MB]
asammdf 2.3.0 mdfv3	589	383
asammdf 2.3.0 nodata mdfv3	8841	209
mdfreader 0.2.5 mdfv3	28	537
asammdf 2.3.0 mdfv4	494	468
asammdf 2.3.0 nodata mdfv4	12330	280
mdfreader 0.2.5 mdfv4	39	748

Graphical results







x86 Python results

The test environment used for 32 bit tests had:

- Python 3.6.1 (v3.6.1:69c0db5, Mar 21 2017, 17:54:52) [MSC v.1900 32 bit (Intel)]
- Windows-7-6.1.7601-SP1
- Intel64 Family 6 Model 94 Stepping 3, GenuineIntel (i7-6820Q)
- 16GB installed RAM

The notations used in the results have the following meaning:

- `nodata` = MDF object created with `load_measured_data=False` (raw channel data no loaded into RAM)
- `compression` = MDF object created with `compression=True` (raw channel data loaded into RAM and compressed)
- `noconvert` = MDF object created with `convertAfterRead=False`

Raw data

- 3.6.1 (v3.6.1:69c0db5, Mar 21 2017, 17:54:52) [MSC v.1900 32 bit (Intel)]
- Windows-10-10.0.14393-SP0
- Intel64 Family 6 Model 94 Stepping 3, GenuineIntel
- 16GB installed RAM

Notations used in the results

- `nodata` = MDF object created with `load_measured_data=False` (raw channel data not loaded into RAM)
- `compression` = MDF object created with `compression=True/blosc`
- `compression bcolz 6` = MDF object created with `compression=6`
- `noDataLoading` = MDF object read with `noDataLoading=True`

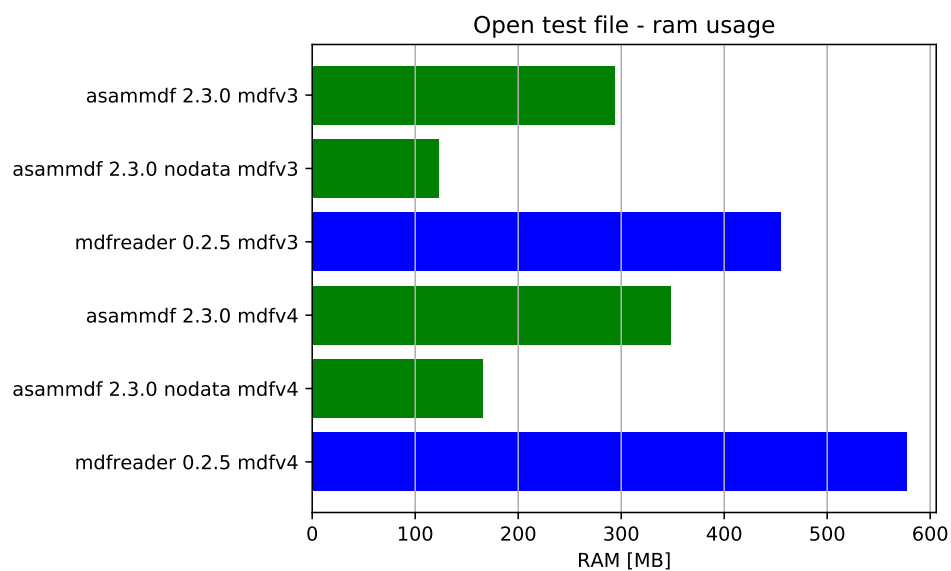
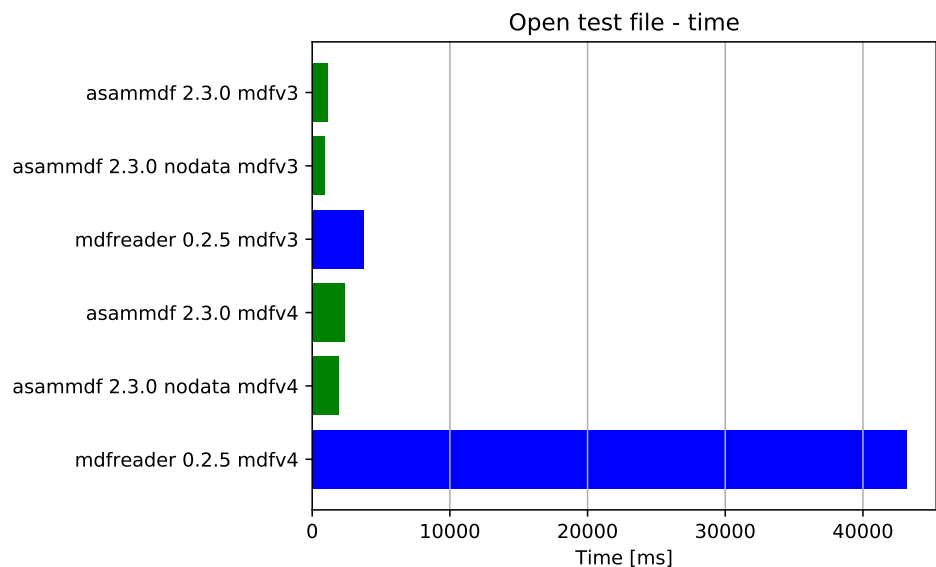
Files used for benchmark: * 183 groups * 36424 channels

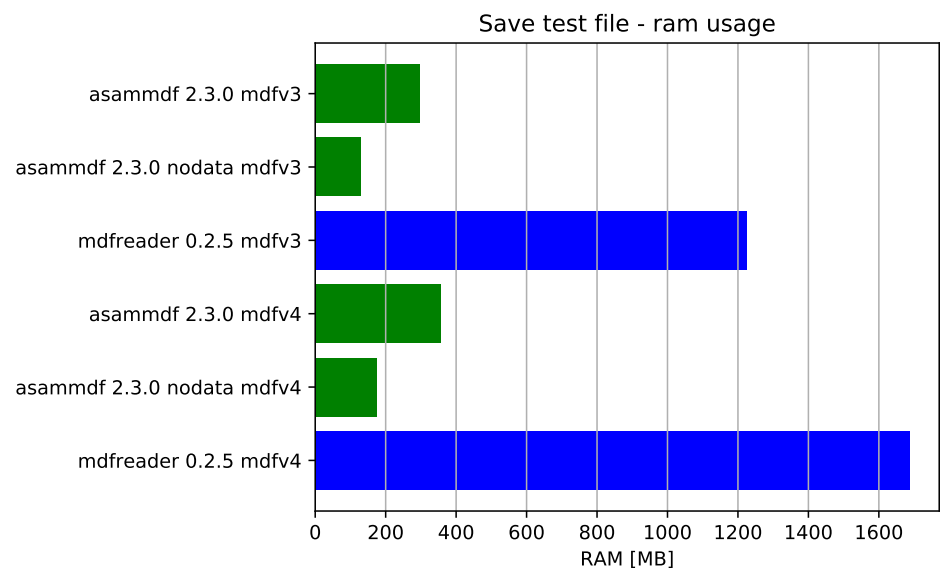
Open file	Time [ms]	RAM [MB]
asammdf 2.3.0 mdfv3	1126	294
asammdf 2.3.0 nodata mdfv3	917	123
mdfreader 0.2.5 mdfv3	3743	455
asammdf 2.3.0 mdfv4	2359	348
asammdf 2.3.0 nodata mdfv4	1906	166
mdfreader 0.2.5 mdfv4	43166	577

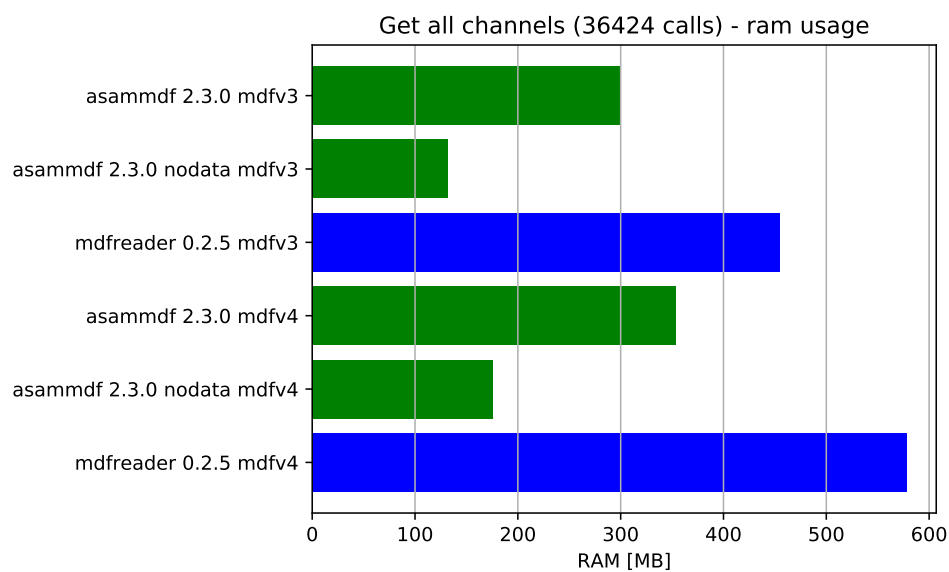
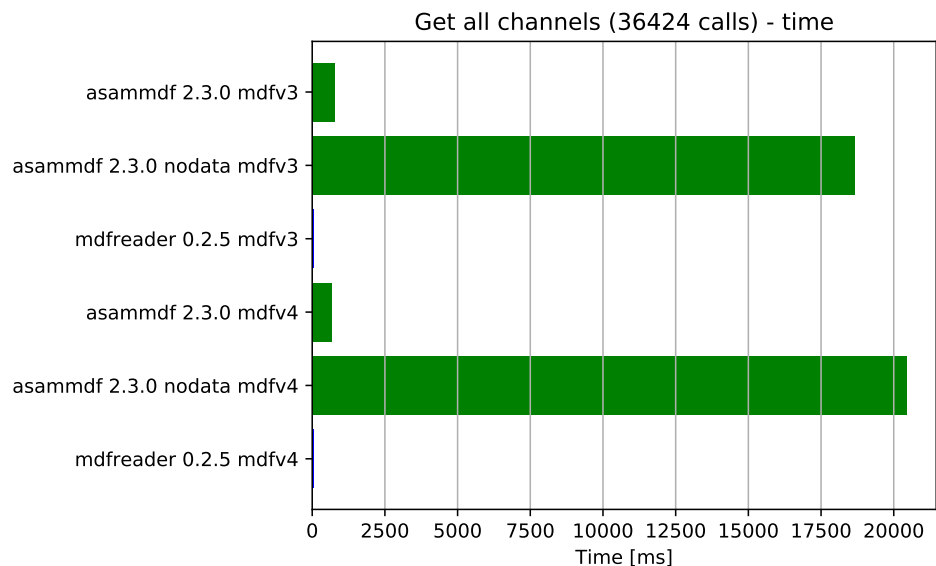
Save file	Time [ms]	RAM [MB]
asammdf 2.3.0 mdfv3	420	297
asammdf 2.3.0 nodata mdfv3	445	130
mdfreader 0.2.5 mdfv3	20078	1224
asammdf 2.3.0 mdfv4	711	357
asammdf 2.3.0 nodata mdfv4	738	175
mdfreader 0.2.5 mdfv4	17822	1687

Get all channels (36424 calls)	Time [ms]	RAM [MB]
asammdf 2.3.0 mdfv3	777	299
asammdf 2.3.0 nodata mdfv3	18662	132
mdfreader 0.2.5 mdfv3	36	455
asammdf 2.3.0 mdfv4	681	354
asammdf 2.3.0 nodata mdfv4	20439	176
mdfreader 0.2.5 mdfv4	51	578

Graphical results







CHAPTER 8

Indices and tables

- `genindex`
- `modindex`
- `search`

A

add_trigger() (asammdf.mdf3.MDF3 method), 15
 append() (asammdf.mdf3.MDF3 method), 16
 append() (asammdf.mdf4.MDF4 method), 34
 astype() (asammdf.signal.Signal method), 43
 attach() (asammdf.mdf4.MDF4 method), 34
 AttachmentBlock (class in asammdf.mdf4), 36

C

Channel (class in asammdf.mdf3), 18
 Channel (class in asammdf.mdf4), 37
 ChannelConversion (class in asammdf.mdf3), 20
 ChannelConversion (class in asammdf.mdf4), 37
 ChannelDependency (class in asammdf.mdf3), 21
 ChannelExtension (class in asammdf.mdf3), 22
 ChannelGroup (class in asammdf.mdf3), 24
 ChannelGroup (class in asammdf.mdf4), 37
 convert() (asammdf.mdf.MDF method), 13
 cut() (asammdf.signal.Signal method), 43

D

DataBlock (class in asammdf.mdf4), 39
 DataGroup (class in asammdf.mdf3), 25
 DataGroup (class in asammdf.mdf4), 38
 DataList (class in asammdf.mdf4), 38

E

extract_attachment() (asammdf.mdf4.MDF4 method), 35

F

FileHistory (class in asammdf.mdf4), 40
 FileIdentificationBlock (class in asammdf.mdf3), 26
 FileIdentificationBlock (class in asammdf.mdf4), 39
 filter() (asammdf.mdf.MDF method), 14
 from_text() (asammdf.mdf4.TextBlock class method), 41

G

get() (asammdf.mdf3.MDF3 method), 16
 get() (asammdf.mdf4.MDF4 method), 35

H

HeaderBlock (class in asammdf.mdf3), 27
 HeaderBlock (class in asammdf.mdf4), 40

I

info() (asammdf.mdf3.MDF3 method), 17
 info() (asammdf.mdf4.MDF4 method), 35
 interp() (asammdf.signal.Signal method), 43
 iter_get_triggers() (asammdf.mdf3.MDF3 method), 17
 iter_to_pandas() (asammdf.mdf.MDF method), 14

M

MDF (class in asammdf.mdf), 13
 MDF3 (class in asammdf.mdf3), 15
 MDF4 (class in asammdf.mdf4), 33

P

plot() (asammdf.signal.Signal method), 43
 ProgramBlock (class in asammdf.mdf3), 28

R

remove() (asammdf.mdf3.MDF3 method), 17
 remove() (asammdf.mdf4.MDF4 method), 36

S

SampleReduction (class in asammdf.mdf3), 29
 save() (asammdf.mdf3.MDF3 method), 18
 save() (asammdf.mdf4.MDF4 method), 36
 Signal (class in asammdf.signal), 42
 SourceInformation (class in asammdf.mdf4), 40

T

TextBlock (class in asammdf.mdf3), 30
 TextBlock (class in asammdf.mdf4), 41
 TriggerBlock (class in asammdf.mdf3), 31